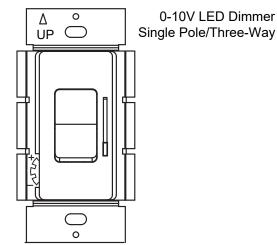
INSTALLATION INSTRUCTIONS

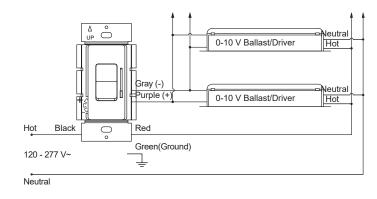


51300L



WIRING DIRECTIONS

Dimming With ON/OFF Control



MULTIGANG INSTALLATION

When installing more than one control in the same wall box, it may be necessary to remove the side tabs before installing (see below). Using pliers, bend each tab back and forth until they break off. Repeat for each tab to be removed. Removal of tabs WILL NOT effect maximum load capacity.



DIMMER ADJUSTMENTS

WARRANTY INFORMATION

SPECIFICATIONS

Voltage	120-277 VAC 60Hz
Load rating	3A~120VAC, 1A~277VAC
0-10 V control link	50mA
Operating Temperature	32°F-104°F

DESCRIPTION/ FEATURES

The 51300L is a low voltage 0-10V dimmer. It powered by line voltage to operate each 0-10V LED driver or Fluorescent ballast. At 0 Volts the device will dim to the minimum light level allowed by the dimming driver, and at 10 Volts the device will be operating at 100%.

Adjustable high-end and low-end trim-pot for maximum control over dimming range

Turn the POWER OFF at the circuit breaker before

Read and understand these instructions before installing. This device is intended for

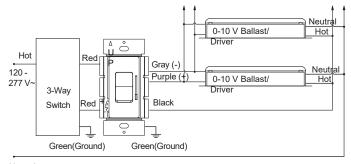
installation in accordance with the National Electric Code and local regulations. It is

recommended that a qualified electrician performs this installation. Make sure to turn off

- Constant memory returns light to previous level after a power failure
- Simple slide control lever to fade lighting up and down smoothly
- Switch 120-277VAC

WARNING

Dimming With ON/OFF Control for 3-Way



Neutral

Slider: Controls light level Up increases light level Down Δ UP **Up:** Brighter decreases light level Minimum Maximum Light Liaht Level Level (Low End) (High End) Trimpot Trimpot Wheel Shaft Down: Less bright

Device Rating	Single-Gang Rating	Double-Gang Rating	Triple-Gang Rating
120V AC, 50-60Hz, 3A			
277V AC, 50-60Hz, 1A			
CFL/LED/Electronic	CFL/LED/Electronic	CFL/LED/Electronic	CFL/LED/Electronic
self-ballasted	self-ballasted	self-ballasted	self-ballasted

2

Multi-gang Installation Rating:

This device is warranted to be free of material and workmanship defects for 2 years from the date of purchase. Original receipt or proof of purchase from an authorized retailer must be presented upon warranty claim. ALL claims must be verified and approved by Enertities, Inc. Warranties from other Enertities products may vary. This warranty is nontransferable and does not cover normal wear and tear or any malfunction, failure, or defect resulting from misuse, abuse, neglect, alteration, modification, or improper installation. To the fullest extent permitted by the applicable state law, Enertites shall not be liable to the purchaser or end user customer of Enertites products for direct, indirect, incidental, or consequential damages even if Enertites has been advised of the possibility of such damages. Enertites' total liability under this or any other warranty, express or implied, is limited to repair, replacement or refund. Repair, replacement or refund are the sole and exclusive remedies for breach of warranty or any other legal theory.

installing the Dimmer

the circuit breaker or fuse(s).

Use copper wire only